Quick Stats



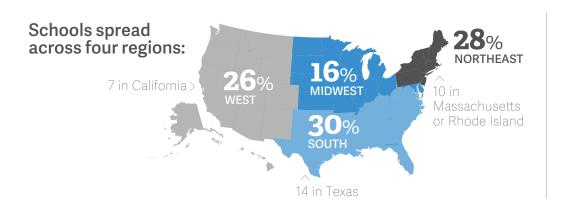
School Demographics



83 colleges and universities across the United States participated

Evenly divided between public schools and private schools

83% offer both undergraduate and graduate programs



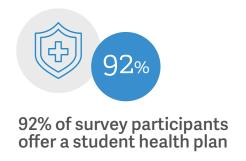
10,020

Average number of students per school

14.380 in public schools

5,100 in private schools

Health Plans





offer a combined domestic & international plan

0/0

of matriculated students enroll in the student health plan

Top utilized carriers: 34% BlueCross





The dominant health plan enrollment process is waiver/opt-out

56% reporting a waiver/opt-in process claim they verify insurance coverage

65% verify 100% of waivers submitted

84% are fully insured

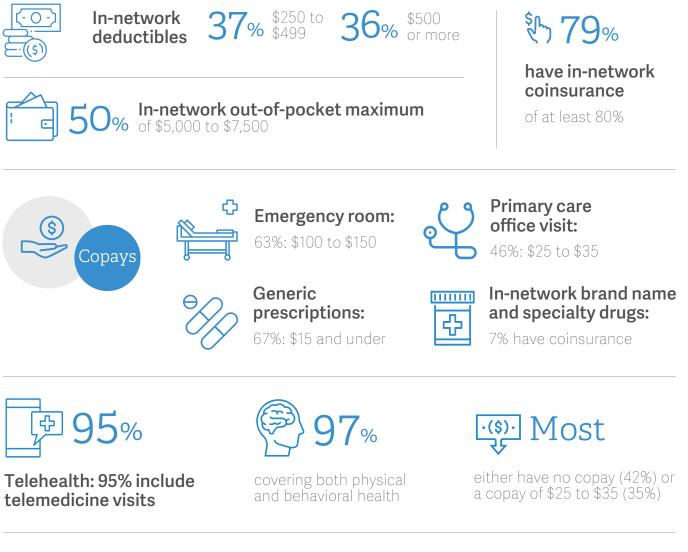
— 夺

97% offer a PPO plan

22%

22% On average, 22% of student enroll in the student health plan.

Benefits and Costs





Continuation of coverage and leave of absences

22% of plans continue coverage after graduation
82% continue coverage for 3 to 6 months
24% cover students who take a leave of absence
78% cover students just one semester



Dental plans: Three out of five (60%) schools offer a dental plan, with most (84%) being voluntary



Vision plans: Three out of five (59%) schools offer a vision plan, with four out of five (80%) being voluntary



***2,000-*2,999** Annual cost of the health

plan per student is most often \$2,000 to \$2,999

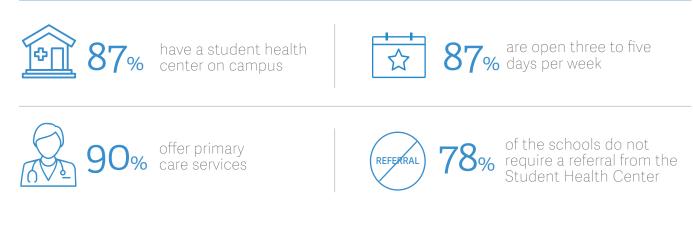
↓10%

For 2021-2022, over half reported a rate increase of under 10%



Half include an administration fee

Student Health Centers



Top Priorities for 2022

Top two priority items





This nationwide benchmarking survey was conducted in Summer 2021 by the Risk strategies Student Health Practice, comprised of Academic HealthPlans (AHP) and University Health Plans (UHP). The survey was developed, distributed, and analyzed in partnership with an independent research company. Requests for participation were sent via email to 1,050 colleges and universities.

For more information, please contact Elizabeth Marks, Senior Strategy Consultant – elizabeth.marks@ahpcare.com.

This data is the property of Risk Strategies Company. It is not to be reproduced without explicit permission from Risk Strategies.